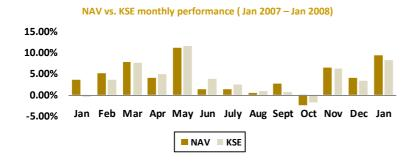
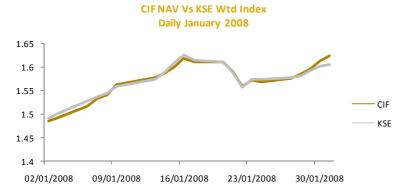
Monthly Fund Performance

	Jan	Feb	Mar	Apr	May	Jun	July	Aug	Sept	Oct	Nov	Dec	Jan
NAV	3.6%	5.3%	7.9%	4.1%	11.3%	1.4%	1.4%	0.6%	2.7%	-2.4%	-6.6%	4.03%	9.44%
KSE	-0.4%	3.7%	7.7%	5.1%	11.6%	3.8%	2.6%	0.9%	0.7%	-1.7%	-6.4%	3.51%	8.28%





Investment Policy

The Fund management team has adopted a seamless, strategic and analytical approach towards enhancing fund returns while controlling risk, through maintaining a well diversified, high alpha, low beta profile to achieve capital appreciation, paying attention to valuation relative to growth, maintaining minimal losses. Extensively analyzing securities and monitoring company changes and rebalancing the fund with socio-economic changes.

Legal Disclaimer

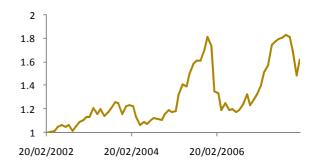
Coast Mutual Funds are not deposits in, or obligations of, and are not guaranteed by any financial institution. Mutual funds are subject to investment risk. The investment return and principal value of an investment in a mutual fund will fluctuate, and an investor's shares when redeemed may be worth more or less than their original cost. Past performance does not guarantee future results.

Monthly Performance of the Fund

	Fund	KSE Wtd
NAV	1.62286	
YTD - 2008	9.44%	8.28%
Since Inception	178.44%	460.80%
Volatility – SD	4.83%	4.68%
Sharpe Ratio (12months)	2.33	2.50
Beta	0.828	

Top Five Holdings					
1 - ZAIN					
2 - Kuwait Finance House					
3 - Kuwait Cement					
4 - Kuwait Food Co. (Americana)					
5 - KIPCO					
Funds Sectors Allocation					
Banking Sector	24.20%				
Investment Sector	15.30%				
Insurance Sector	0.00%				
Real Estate Sector	4.40%				
Industrial Sector	17.60%				
Services Sector	27.80%				
Food Sector	7.00%				
Unquoted Sector	0.40%				
Cash	3.30%				

Coast Investment Fund NAV - Since Inception





Fund Manager
Coast Investment Co.
Management Fees
1% per annum

Performance
20% above 10% return

Fund Structure
Open-Ended Fund

Inception Date
2002 March
Currency
Kuwaiti Dinar
Minimum Investment
1.000 units

Subscription/Redemption
Up to 2.0%

Subscription/Redemption
Monthly
Custodian:
Gulf Bank
Custodian fees
0.125% per annum

Zawya Code CICCOIN.MF Net Assets: 110.5 Million Auditor Grant Thornton

Benchmark KSE weighted Index

Fund Summary

