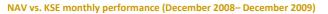
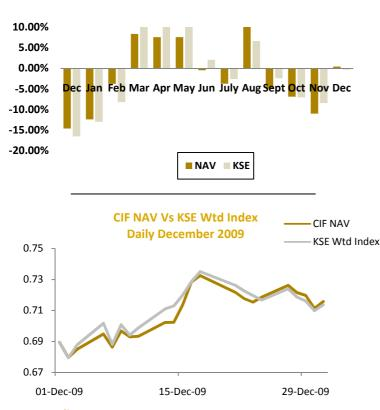
Monthly Fund Performance

	Dec	Jan	Feb	Mar	Apr	May	Jun	July	Aug	Sept	Oct	Nov	Dec
NAV	14.68%	12.45%	3.80%	8.34%	7.60%	7.59%	0.48%	3.77%	12.84%	4.92%	6.90%	11.02%	0.41%
KSE	16.58%	13.02%	8.24%	10.37%	10.48%	11.11%	2.07%	2.61%	6.66%	2.44%	7.08%	8.46%	0.33%





Investment Policy

The Fund management team has adopted a seamless, strategic and analytical approach towards enhancing fund returns while controlling risk, through maintaining a well diversified, high alpha, low beta profile to achieve capital appreciation, paying attention to valuation relative to growth, maintaining minimal losses. Extensively analyzing securities and monitoring company changes and rebalancing the fund with socio-economic changes.

Legal Disclaimer

Coast Mutual Funds are not deposits in, or obligations of, and are not guaranteed by any financial institution. Mutual funds are subject to investment risk. The investment return and principal value of an investment in a mutual fund will fluctuate, and an investor's shares when redeemed may be worth more or less than their original cost. Past performance does not guarantee future results.



Fund Manager Coast Investment Co. Management Fees 1% per annum Performance 20% above 10% return Fund Structure Open-Ended Fund

Inception Date 2002 March Currency Kuwaiti Dinar Minimum Investment 1,000 units Subscription/Redemptio Up to 2.0%

Fund Summary



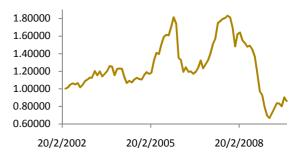
مشركة الماحسان المتشتية والاستقار المريم بعالمانين KOAST INVESTMENT & DEVELOPMENT CO K S C (CLOSED) Coast Building, Shuhada Street, Al Sharq Area, Near Sawaber Complex T (965) 2468388 F (965) 2415364 / 2408932 P O Box 26755, Safat 13128 Kuwait

Monthly Performance of the Fund

	Fund	KSE Wtd
NAV	0.715	
YTD - 2009	-9.71%	-5.15%
Since Inception	101.27%	179.43%
Volatility – SD (12months)	30.13%	31.80%
Sharpe Ratio (Inception)	0.15	0.92
Beta	0.8759	

Top Five Holdings					
1 – Zain					
2 – Kuwait Food Co. (Americana)					
3 – Kuwait Cement Co.					
4 – National Investment Co. (NIC)					
5 – Arabi Holding Group Co.					
Funds Sectors Allocation					
Banking Sector	2.52%				
Investment Sector	8.70%				
Real Estate Sector	4.69%				
Industrial Sector	12.88%				
Services Sector	33.51%				
Food Sector	7.36%				
Non Kuwaiti	0.00%				
Unquoted Sector	0.49%				
Cash & Cash Equiva	29.84%				

Coast Investment Fund NAV - Since Inception



Date	Subscription/Redemption	Zawya Code
h	Monthly	CICCOIN.MF
	Custodian:	Bloomberg
nar	Gulf Bank	COASTIN:KK
nvestment	Custodian fees	Net Assets:
	0.125% per annum	44.5 Million
n/Redemption	Benchmark	Auditor
	KSE weighted Index	Grant Thornton
	-	

cidco@coast.com www.coast.com