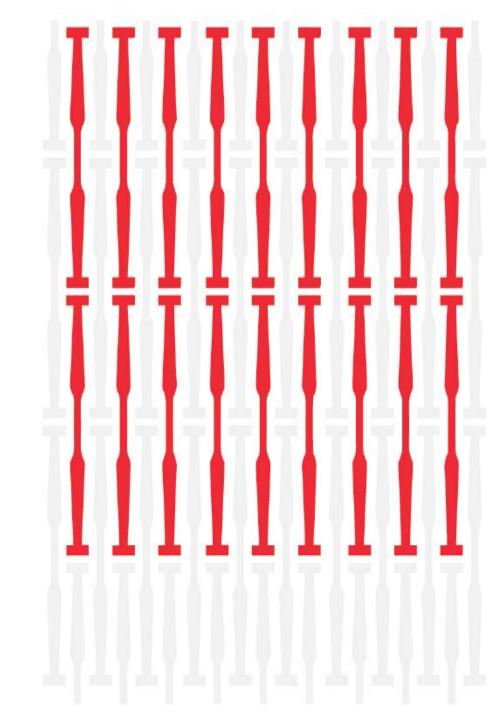


## **Gulf Bank**

# **Earnings Presentation**1st Quarter 2021

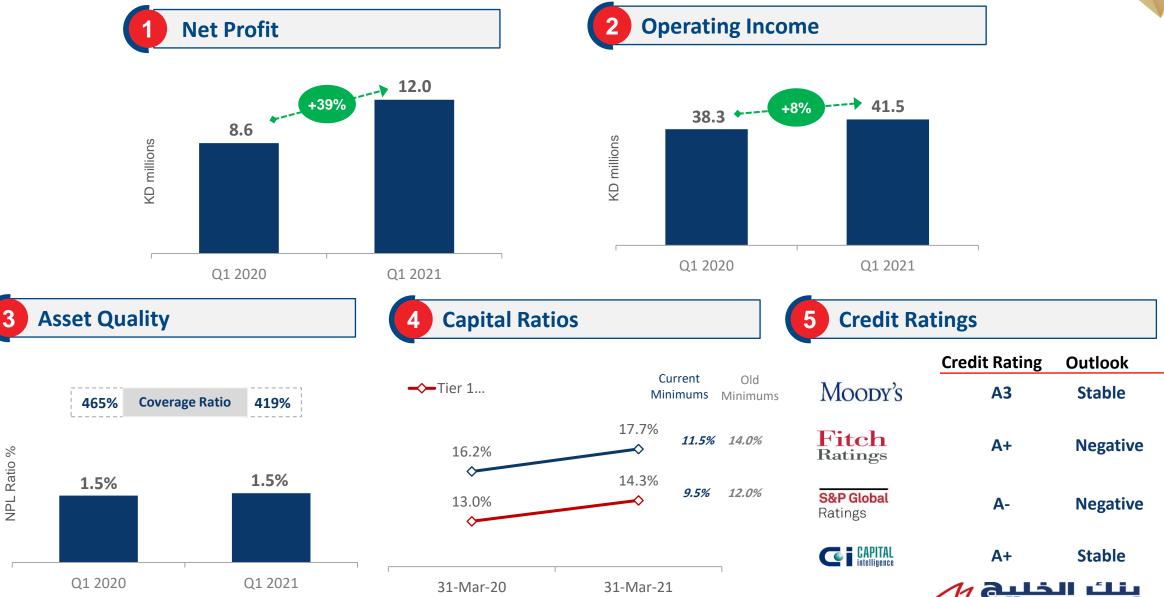
4th May 2021





#### 1<sup>st</sup> Quarter 2021 Key Highlights





#### **Income Statement**

	KD Millions	Q1	Q2	Q3	Q4	Q1	Q1 21A vs Q1 20A	
	KD Willions	2020A	2020A	2020A	2020A	2021A	Amt	%
1	Interest Income	58.0	55.2	49.3	46.8	45.3	(12.8)	-22%
2	Interest Expense	(29.1)	(22.8)	(17.8)	(14.8)	(12.6)	16.5	57%
3	Net Interest Income	28.9	32.4	31.5	32.0	32.6	3.7	13%
4	Fees/ FX Income	8.8	6.3	7.4	9.1	8.8	(0.0)	0%
5	Other Income	0.6	0.2	0.2	0.9	0.1	(0.5)	-80%
6	Operating Income	38.3	38.9	39.2	41.9	41.5	3.2	8%
7	Operating Expenses	(18.7)	(14.7)	(14.1)	(16.4)	(20.5)	(1.7)	-9%
8	Operating Margin	19.6	24.2	25.1	25.6	21.1	1.5	8%
9	Credit Costs <sup>(1)</sup>	(7.3)	(21.0)	(16.6)	(14.0)	(8.3)	(1.0)	-13%
10	General Provisions	(3.3)	0.5	(1.5)	0.1	(0.1)	3.2	98%
11	Other Provisions/Impairments	0.1	(0.4)	0.0	(0.6)	(0.1)	(0.2)	U
12	Taxes/ Other	(0.4)	(0.1)	(0.3)	(0.6)	(0.6)	(0.2)	-43%
13	Net Profit	8.6	3.2	6.6	10.4	12.0	3.4	39%
14	Return on Assets (ROA) %	0.5%	0.2%	0.4%	0.7%	0.8%		
15	Return on Equity (ROE) %	5.3%	2.1%	4.3%	6.6%	7.6%		
16	Net Interest Margin (NIM) % (2)	1.8%	2.1%	2.1%	2.1%	2.1%		
17	Cost to Income Ratio (CIR) %	48.9%	37.9%	36.0%	39.0%	49.3%		
18	Cost of Risk (COR) %	0.7%	1.9%	1.5%	1.2%	0.8%		

<sup>(1)</sup> Includes specific provisions, recoveries, and write-offs (2) Net Interest Income / Average assets



<sup>(3)</sup> Credit Costs / Average gross customer loans.

#### **Balance Sheet**

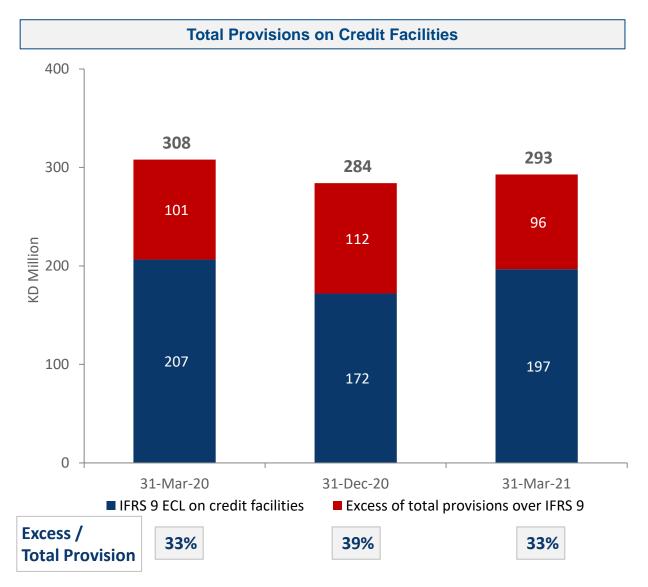


						Car March 21 vs March 20			Var March 21 vs Dec 20	
KD Millions	31-Mar-20	% of Total	31-Dec-20	% of Total	31-Mar-21	% of Total		vs March 20 %		1 vs Dec 20 %
ASSETS							Amount	70	Amount	70
1 Cash and cash equivalents	1,012	16%	1,106	18%	1,102	18%	89	9%	(4)	0%
Kuwait Government Bonds	188	3%	109	2%	109	2%	(79)	-42%	0	0%
3 CBK Bills	279	4%	281	5%	281	4%	2	1%	0	0%
4 Deposits with banks and OFIs	164	3%	3	0%	76	1%	(88)	-54%	73	2396%
5 Liquid Assets	1,643	26%	1,498	25%	1,567	25%	(77)	-5%	69	5%
6 Loans and advances to customers	4,561	71%	4,384	72%	4,502	72%	(59)	-1%	118	3%
7 Loans and advances to banks	201	3%	193	3%	186	3%	(16)	-8%	(8)	-4%
8 Provisions	(294)	-5%	(269)	-4%	(276)	-4%	18	-6%	(7)	3%
9 Net Loans	4,469	69%	4,309	70%	4,412	70%	(57)	-1%	103	2%
10 Investment securities	166	3%	175	3%	167	3%	1	0%	(8)	-5%
11 Other assets	119	2%	97	2%	93	1%	(25)	-21%	(4)	-4%
12 Premises and equipment	36	1%	34	1%	33	1%	(3)	-8%	(1)	-2%
13 Other assets	155	2%	131	2%	127	2%	(28)	-18%	(4)	-3%
14 TOTAL ASSETS	6,433	100%	6,113	100%	6,272	100%	(161)	-3%	159	3%
LIABILITIES			·		·					
15 Due to banks	478	7%	551	9%	590	10%	112	24%	40	7%
16 Deposits from FIs	924	14%	705	12%	665	11%	(260)	-28%	(41)	-6%
17 Customer deposits	4,144	64%	4,034	66%	4,178	68%	34	1%	144	4%
18 Subordinated Tier II Bonds	100	2%	100	2%	100	2%	0	0%	0	0%
19 Other liabilities	148	2%	86	1%	102	2%	(46)	-31%	17	19%
20 TOTAL LIABILITIES	5,794	90%	5,475	90%	5,635	92%	(159)	-3%	160	3%
21 Total Equity	639	10%	637	10%	637	10%	(2)	0%	(1)	0%
22 TOTAL LIABILITIES AND EQUITY	6,433	100%	6,113	100%	6,272	103%	(161)	-3%	159	3%
23 Average assets	6,339		6,150		6,192		(147)	-2%	42	1%
24 Average equity	652		632		637		(15)	-2%	5	1%
25 NPL ratio	1.5%		1.1%		1.5%					
26 Coverage ratio <sup>(1)</sup>	465%		568%		419%					



#### Total Credit Provisions exceed IFRS 9 accounting requirements by KD 96 million





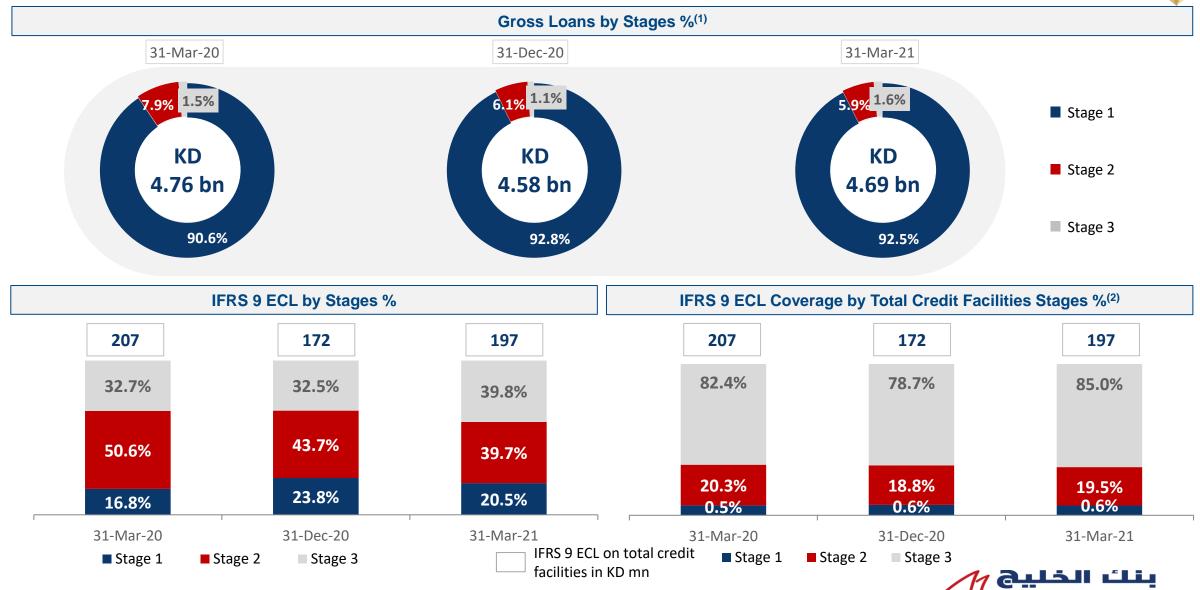
### Comparison between total provisions and IFRS 9 Expected Credit Loss (ECL) on credit facilities

(KD Millions)	31 March 2020	31 Dec 2020	31 March 2021
Provision on cash facilities	294	269	276
Provision on non-cash facilities	14	15	17
Total provisions on credit facilities (A)	308	284	293
IFRS 9 ECL on credit facilities (B)	207	172	197
Excess of total provisions over IFRS 9 ECL on credit facilities (A-B)	101	112	96



#### With stable Gross Loans stage composition and coverage



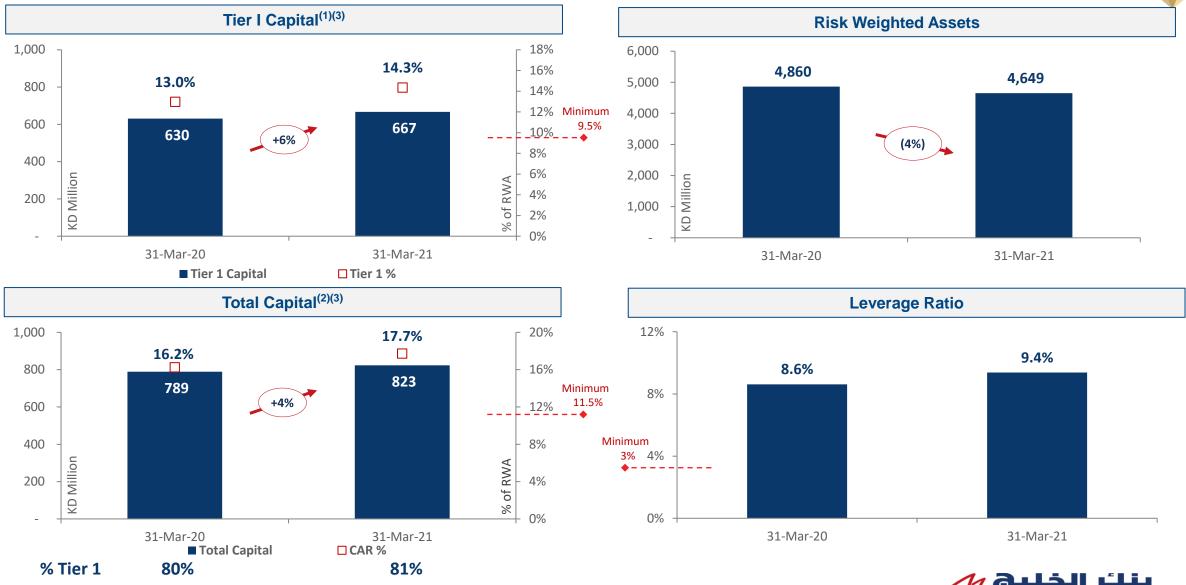


<sup>(1)</sup> As per IFRS 9 regulations for retail loans, the stages 3 loans will be slightly higher than the NPL calculation as per Central Bank;

<sup>(2)</sup> Total Credit facilities includes Loans and advances to banks and customers and Contingent liabilities and commitments.

#### **Capital and Leverage Ratios**



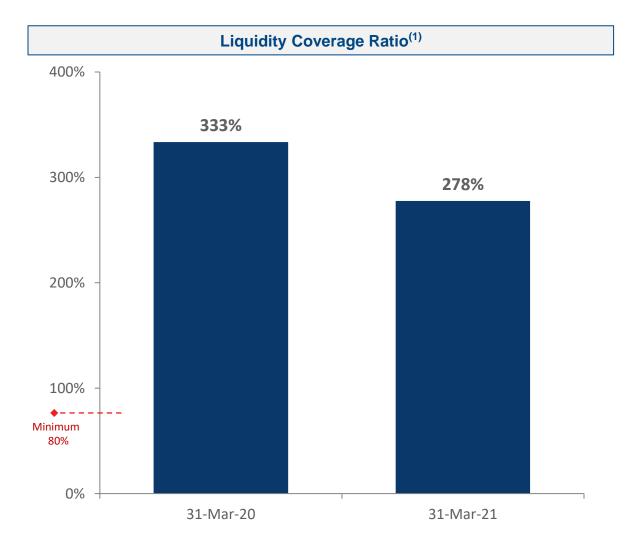


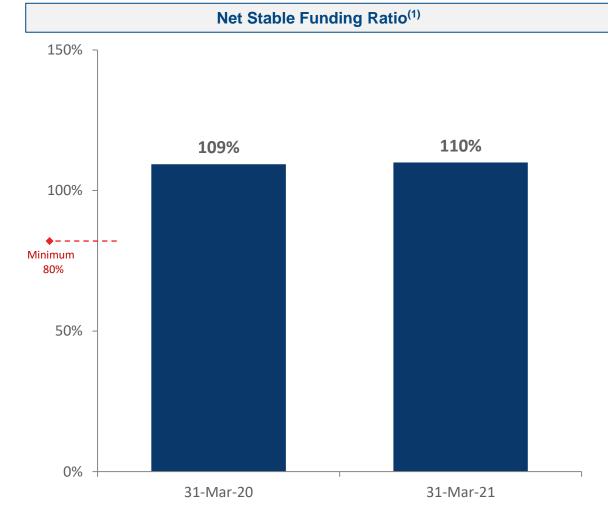
<sup>(1)</sup> Tier 1 Ratio regulatory minimum has been changed from 12% to 9.5%; (2) CAR regulatory minimum has been changed from 14% to 11.5%; (3) Tier 1 and Capital Adequacy Ratio (CAR) regulatory minimums include 1% DSIB.

Note: The changes in the regulatory minimums were instructed by CBK in April 2020.

#### **Liquidity Ratios**









#### Maintaining 'A' ratings from all four major credit rating agencies



		, <sub> </sub>
Rating Agency	Criteria	Rating
Moody's	Long-Term Deposits	А3
MOODY S	Outlook	Stable
Fitch	Long-Term Issuer Default Rating	A+
Ratings	Outlook	Negative
S&P Global	Issuer Credit Rating	Α-
Ratings	Outlook	Negative
CAPITAL	Long-Term Foreign Currency	<b>A</b> +
intelligence	Outlook	Stable





# Q&A

#### **Gulf Bank**

**Investor Relations Team** 

Tel: +965 22449501

Fax: +965 2243-7872

P.O. Box 3200, Safat, 13032 Kuwait <a href="mailto:lnvestor.relations@gulfbank.com.kw">lnvestor.relations@gulfbank.com.kw</a>



#### **Disclaimer**



THE INFORMATION SET OUT IN THIS PRESENTATION AND PROVIDED IN THE DISCUSSION SUBSEQUENT THERETO DOES NOT CONSTITUTE AN OFFER OR SOLICITATION OF AN OFFER TO BUY OR SELL SECURITIES. IT IS SOLELY FOR USE AT AN INVESTOR PRESENTATION AND IS PROVIDED AS INFORMATION ONLY. THIS PRESENTATION DOES NOT CONTAIN ALL OF THE INFORMATION THAT IS MATERIAL TO AN INVESTOR.

This presentation has been prepared by (and is the sole responsibility of) GULF BANK K.S.C.P. (the "Bank"). The information herein may be amended and supplemented and may not as such be relied upon for the purposes of entering into any transaction. This presentation may not be reproduced (in whole or in part), distributed or transmitted to any other person without the Bank's prior written consent. The information in this presentation and the views reflected therein are those of the Bank and are subject to change without notice.

All projections, valuations and statistical analyses are provided to assist the recipient in the evaluation of the matters described herein. They may be based on subjective assessments and assumptions and may use one among alternative methodologies that produce different results and, to the extent that they are based on historical information, they should not be relied upon as an accurate prediction of future performance. These materials are not intended to provide the basis for any recommendation that any investor should subscribe for or purchase any securities.

This presentation does not disclose all the risks and other significant issues related to an investment in any securities/transaction. Past performance is not indicative of future results. GULF BANK is under no obligation to update or keep current the information contained herein. No person shall have any right of action against the Bank or any other person in relation to the accuracy or completeness of the information contained in this presentation.

No person is authorized to give any information or to make any representation not contained in and not consistent with this presentation, and, if given or made, such information or representation must not be relied upon as having been authorized by or on behalf of the Bank.

This presentation does not constitute an offer or an agreement, or a solicitation of an offer or an agreement, to enter into any transaction (including for the provision of any services). No assurance is given that any such transaction can or will be arranged or agreed.

Certain statements in this presentation may constitute forward-looking statements. These statements reflect the Bank's expectations and are subject to risks and uncertainties that may cause actual results to differ materially and may adversely affect the outcome and financial effects of the plans described herein. You are cautioned not to rely on such forward-looking statements. The Bank does not assume any obligation to update its view of such risks and uncertainties or to publicly announce the result of any revisions to the forward-looking statements made herein.

